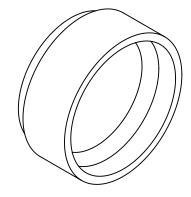
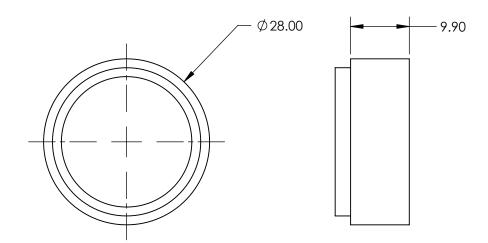
NOTES:

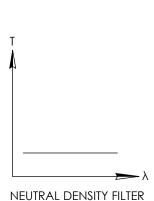
- SUBSTRATE
- 2. SURFACE S2 TO BE PARALLEL WITH SURFACE S1 TO WITHIN 5 arcsec
- FOR INFORMATION ONLY:
 DO NOT MANUFACTURE
 PARTS TO THIS DRAWING



- 4. POWER, IRREGULARITY, AND SURFACE QUALITY SPECIFICATIONS APPLY ACROSS CLEAR APERTURE
- 5. ROHS COMPLIANT







SPECIFICATIONS SUBJECT TO CHANGE WITHOUT NOTICE DIMENSIONS ARE FOR REFERENCE ONLY

	REV A	\$1	\$2
	SHAPE	PLANO	PLANO
	CLEAR APERTURE	22	22
	COATING APERTURE	NON-REFLECTIVE ND	NON-REFLECTIVE ND
	BEVEL	PROTECTIVE AS NEEDED	PROTECTIVE AS NEEDED

THIRD ANGLE PROJECTION	\$	TITLE
ALL DIMS IN	mm	DWG NO

B	Edmund Optics®
TITLE	M25.5 x 0.5, OD 0.5, 700 - 1200nm NON- REFLECTIVE ND FILTER

66730

SHEET

1 OF 1