## TECHSPEC<sup>®</sup> Ci SERIES FIXED FOCAL LENGTH LENSES #86-618 • 50mm • f/8.0

Featuring low lens-to-lens variation and a broadband anti-reflection (AR) coating for maximum light transmission, TECHSPEC<sup>®</sup> Ci Lenses are ideal for a wide range of applications. An adjustable, lockable focus enables setting the best focus position prior to integrating into instrumentation, avoiding future adjustments. The wide range of fixed aperture options ensures maximum flexibility of resolution, throughput, and depth of field.



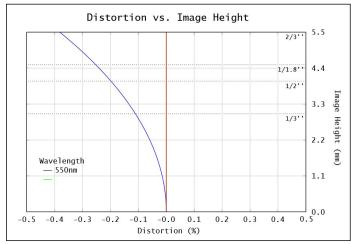
Focal Length:	50mm
Working Distance <sup>1</sup> :	250mm - ∞
Max. Sensor Format:	2/3"
Camera Mount:	C-Mount
Aperture (f/#):	f/8.0
Distortion %2:	<0.38%
Object Space NA <sup>2</sup> :	0.010883

Magnification Range:	0 - 0.207X				
Туре:	Fixed Focal Length Lens				
Length:	55.52mm				
Weight:	63g				
RoHS:	Compliant				
Number of Elements (Groups):	6 (4)				
AR Coating:	425 - 675nm BBAR				

1. From front housing 2. At Minimum W.D.

At Minimum W.D. (250mm)										
Sensor Size	1/4"	1/3"	1/2.5"	1/2"	1/1.8"	2/3"	1"	28.7mm	4/3"	
Field Of View <sup>3</sup>	17.5mm - 4.1°	23.3mm - 5.5°	28.2mm - 6.6°	31.1mm - 7.3°	35.0mm - 8.2°	42.8mm - 10.0°	N/A	N/A	N/A	
University FOV on Chundred (4.2) server format Min WD										

3. Horizontal FOV on Standard (4:3) sensor format. Min W.D.



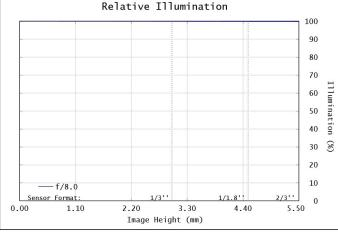


Figure 1: Distortion at the maximum sensor format. Positive values correspond to pincushion distortion, negative values correspond to barrel distortion.

Figure 2: Relative illumination (center to corner)

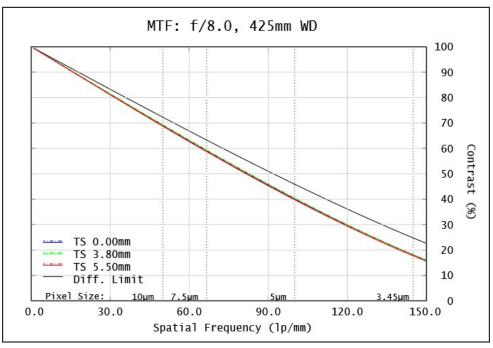
In both plots, field points corresponding to the image circle of common sensor formats are included. Plots represent theoretical values from lens design software. Actual lens performance varies due to manufacturing tolerances.

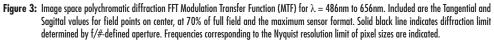


www.edmundoptics.com | +1-856-547-3488 101 East Gloucester Pike, Barrington, NJ 08007

## MTF & DOF: f/8.0 WD: 425mm HORIZONTAL FOV: 74mm







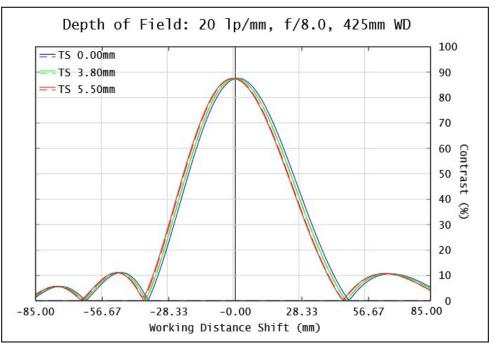


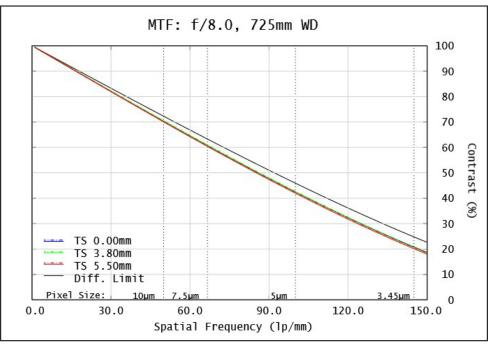
Figure 4: Polychromatic diffraction through-focus MTF at 20 linepairs/mm (image space). Contrast is plotted to two times the focus distance. Note object spatial frequency changes with working distance.

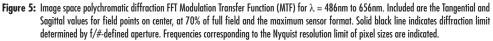
Plots represent theoretical values from lens design software. Actual lens performance varies due to manufacturing tolerances.



## MTF & DOF: f/8.0 WD: 725mm HORIZONTAL FOV: 121mm







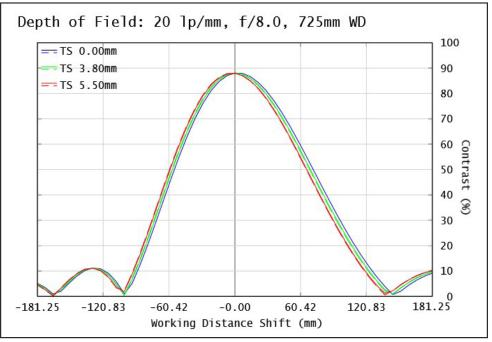


Figure 6: Polychromatic diffraction through-focus MTF at 20 linepairs/mm (image space). Contrast is plotted to two times the focus distance. Note object spatial frequency changes with working distance.

Plots represent theoretical values from lens design software. Actual lens performance varies due to manufacturing tolerances.

